Technical sheet:

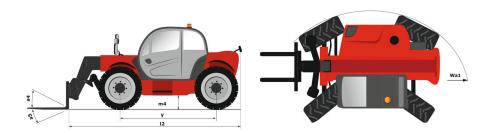
# MT 1335 ST5

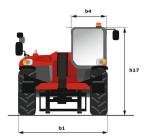




	MT 1335 ST5 - Created on 8 March 2022 at 10:26:24 U
Capacities	Metric
Max. capacity	3500 kg
Max. lifting height	12.55 m
Max. outreach	8.75 m
Breakout force with bucket	6082 daN
Weight and dimensions	0002 daiv
	111
Overall length to carriage	I11 5.86 m
Overall width	b1 2.28 m
Overall height	h17 2.42 m
Wheelbase	y 2.88 mm
Ground clearance	m4 0.42 m
Overall cab width	b4 0.88 m
Tilt-up angle	a4 12 °
Tilt-down angle	a5 114°
External turning radius (over tyres)	Wa1 3.84 m
Unladen weight (with forks)	9050 kg
Tyres type	Pneumatic
Standard tyres	Alliance 400/80 - 24 - 162A8
Forks length / width / section	I / e / s 1200 mm x 1040 mm / 45 mm
Performances	
Lifting	10.40 s
Lowering	8.60 s
Extension	15.50 s
Retraction	11.50 s
Crowd	5 s
Dump	4 \$
Engine	
Engine brand	Deutz
Engine norm	Stage V
Engine model	TCD 3.6
Number of cylinders / Capacity of cylinders	4 - 3621 cm <sup>3</sup>
I.C. Engine power rating - Power (kW)	100 Hp / 75 kW
Max. torque / Engine rotation	410 Nm @ 1600 rpm
Drawbar pull (Laden)	7660 daN
Transmission	
Transmission type	Torque Converter
Number of gears (forward / reverse)	4/4
Max. travel speed	24.90 km/h
Parking brake	Automatic parking brake
Service brake	Oil-immersed multi-discs braking on front & rear axle
Hydraulics	on minicipal mata aloop blanning on none a real and
Hydraulic pump type	Gear pump
Hydraulic flow / Pressure	125 l/min / 270 Bar
Tank capacities	401
Engine oil	101
Hydraulic oil	140 I
Fuel tank	120
DEF tank capacity	22.60
Noise and vibration	
Noise at driving position (LpA)	77 dB
Noise to environment (LwA)	103 dB
Vibration on hands/arms	< 2.50 m/s²
Miscellaneous	
Steering wheels (front / rear)	2/2
Drive wheels (front / rear)	2/2
Safety / Safety cab homologation	Standard EN 15000 / ROPS - FOPS cab (level 2)
, ,,	olundara Eri 10000 / 1101 0 101 0 cab (level 2)

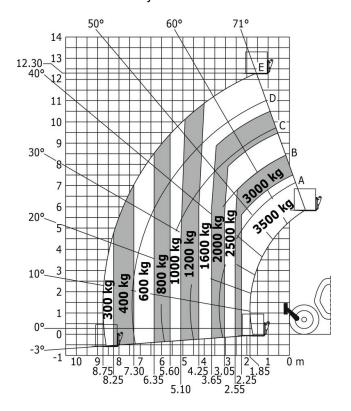
## MT 1335 ST5 - Dimensional drawing



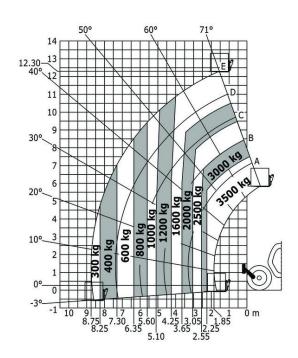


#### MT 1335 ST5 - Load chart

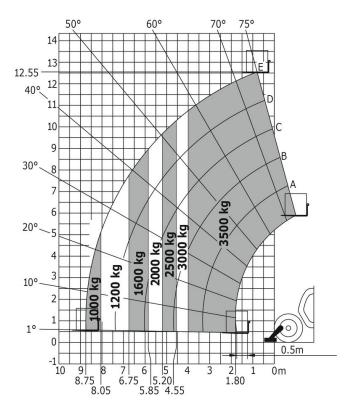
## Machine on tyres with forks Metric



## Machine on tyres with forks - with levelling Metric



#### Machine on stabilizers with forks Metric







Siège Social 430 rue de l'Aubinière - 44150 Ancenis Cedex - France Tel: +33(0)2 40 09 10 11 - Fax: +33 (0)2 40 09 10 97 www.manitou.com



This brochure describes versions and configuration options for Manitou products which may be fitted with different equipment. The equipment described in this brochure may be standard, optional or not available depending on version. Manitou reserves the right to change the specifications shown and described at any time and without prior warning. The manufacturer is not liable for the specifications given. For more information, contact your Manitou dealer. Non-contractual document. Product descriptions may differ from actual products. List of specifications is not comprehensive. The logos and visual identity of the company are the property of Manitou and may not be used without authorisation. All rights reserved. The photos and diagrams contained in thisbrochure are provided for information only.

MANITOU BF SA - Limited company with board of directors - Share capital: 39,668,399 euros - 857 802 508 RCS Nantes