Technical sheet :

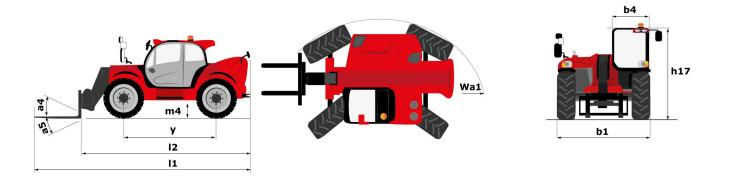
MHT 11250 ST5





Consolition		Metric
Capacities		24999 kg
Max. capacity		5
Load centre of gravity	C	900 mm
Max. lifting height		10.60 m
Max. outreach		6 m
Neight and dimensions		
Dverall length	11	8.92 m
Jnladen weight (with forks)		31610 kg
Ground clearance	m4	0.47 m
Nheelbase	у	4.10 mm
Length to face of forks	12	7.12 m
Overall width	b1	2.84 m
Dverall height	h17	3.03 m
Dverall cab width	b4	0.95 m
Filt-down angle	a5	105 °
Filt-up angle	a4	12 °
External turning radius (over tyres)	Wa1	5.50 m
Forks length / width / section	I/e/s	1800 mm x 220 mm / 100 mm
Frame levelling corrector	a9	10 °
-	d9	10
Wheels		10.00 005
Standard tyres		18.00 R25
Number of front wheels / rear wheels		2/2
Drive wheels (front / rear)		2/2
Steering mode		2 wheel steer, 4 wheel steer, Crab mode
Engine		
Engine brand		Yanmar
Engine norm		Stage V / Tier 4
Engine model		4TN107FTT-6SMU2
Number of cylinders / Capacity of cylinders		4 - 4567 cm ³
.C. Engine power rating / Power (kW)		211 Hp / 155 kW
Max. torque / Engine rotation		805 Nm@1500 rpm
Engine cooling system		Water
Number of batteries		2
Battery / Batteries capacity		12 V / 120 Ah
Transmission		
Transmission type		Hydrostatic
Number of gears (forward / reverse)		2/2
Max. travel speed		25 km/h
Parking brake		
Service brake		Automatic negative parking brake
)il-immersed multi-discs braking on front & rear ax
Hydraulic pump type		Load sensing pump
Hydraulic flow - Pressure		275 l/min - 350 Bar
Fank capacities		
Engine oil		13 l
Hydraulic oil		290 I
Fuel tank		315 I
Diesel Exhaust fluid (AdBlue® type)		24
Miscellaneous		
Safety cab homologation		ROPS - FOPS cab (level 2)
Controls		JSM

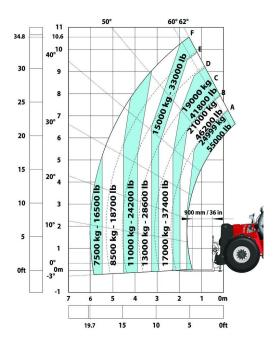
MHT 11250 ST5 - Dimensional drawing




MHT 11250 ST5 - Load chart

Machine on tyres with forks LC 900 mm Metric

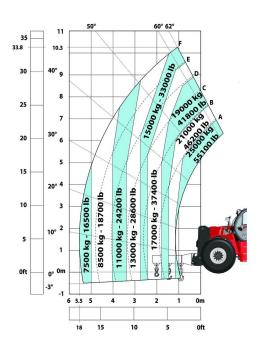
Machine on tyres with forks LC 1200 mm Metric






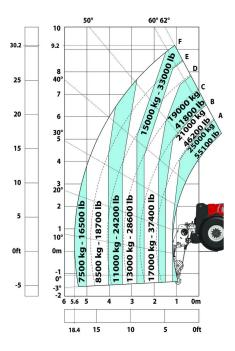
Machine on tyres with 3-hook jib 25000 kg (Metric)

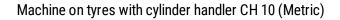
Machine on tyres with winch 25000 kg (Metric)

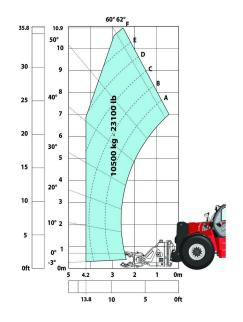


Machine on tyres with tyre handler TH 63 (Metric)











Siège Social 430 rue de l'Aubinière - 44150 Ancenis Cedex - France Tel: +33(0)2 40 09 10 11 - Fax: +33 (0)2 40 09 10 97 www.manitou.com



This brochure describes versions and configuration options for Manitou products which may be fitted with different equipment. The equipment described in this brochure may be standard, optional or not available depending on version. Manitou reserves the right to change the specifications shown and described at any time and without prior warning. The manufacturer is not liable for the specifications given. For more information, contact your Manitou dealer. Non-contractual document. Product descriptions may differ from actual products. List of specifications is not comprehensive. The logos and visual identity of the company are the property of Manitou and may not be used without authorisation. All rights reserved. The photos and diagrams contained in thisbrochure are provided for information only.

MANITOU BF SA - Limited company with board of directors - Share capital: 39,668,399 euros - 857 802 508 RCS Nantes